DRIVE INVEST CREATE

DOWNER INVESTOR DAY 2016



OUR PURPOSE, PROMISE AND PILLARS



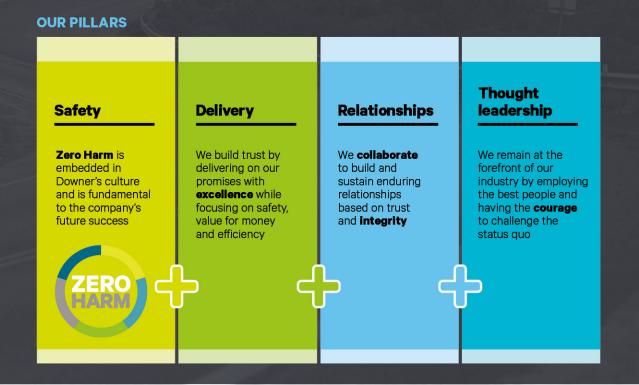
Our business is founded on four pillars which support our Promise and our Purpose:

OUR PURPOSE

We exist to create and sustain the modern environment by building trusted relationships with our public and private sector customers.

OUR PROMISE

To work closely with our customers to help them succeed, using world leading insights and solutions.

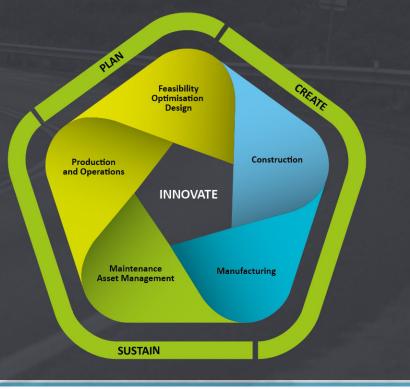


OUR EXPERTISE



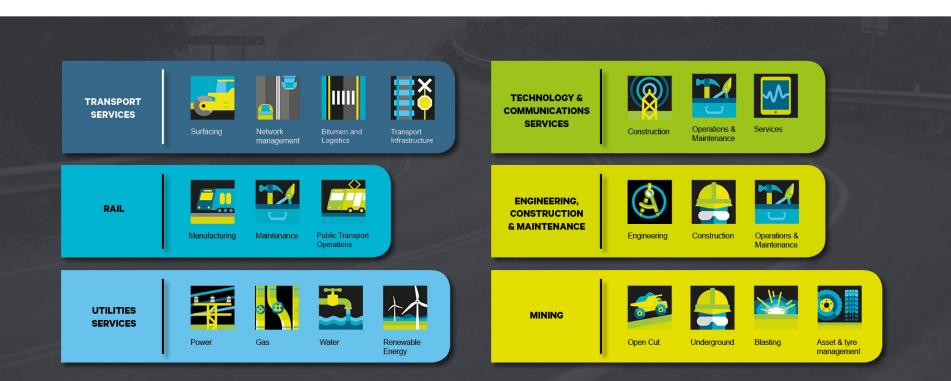
At Downer, we support our customers through the life of their assets – from initial feasibility and design through to production and operations and eventual decommissioning.

We aim to employ the best people and bring thought leadership to each stage of the asset lifecycle as we support our customers to plan, create and sustain.



WHAT WE DO





Downer employs about 19,000 people across more than 200 sites and projects.

WHERE WE DO IT

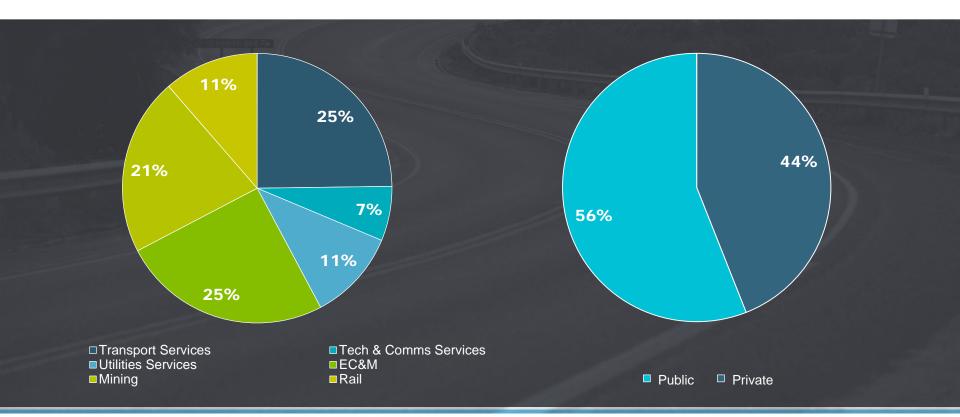
	Number of Sites					
Region	Transport Services	Rail	Mining	Utilities Services	Technology & Communications Services	EC&M
NSW	11	11	8	16	State-wide	5
QLD	10	5	13	11	State-wide	6
ACT	1	-	-	1	State-wide	-
VIC	14	2	1	22	State-wide	2
WA	8	2	27	2	State-wide	10
SA	8	1	1	2	State-wide	-
TAS	8	2			-	
NT	4	-	1	-		-
NZ	Country-wide	2	1	Country-wide	Country-wide	Country- wide
Pacific Islands	2		- 19 d			
PNG, Chile, Southern Africa			11	-		

Downer Relationships creating success

Downer also has operations in a number of other countries around the world

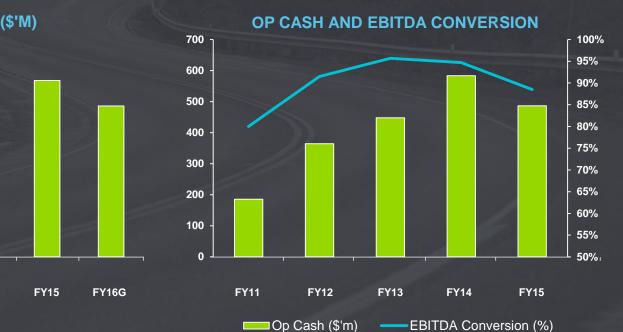
THE MAJORITY OF OUR REVENUE RELATES TO GOVERNMENT INFRASTRUCTURE







STRONG NPAT AND CASH PERFORMANCE



NPAT (STATUTORY) (\$'M)



7

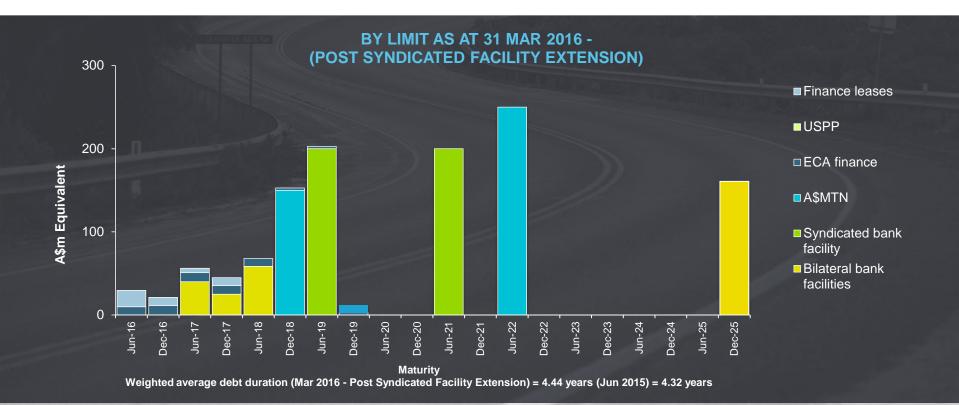
LOW DEBT AND GEARING



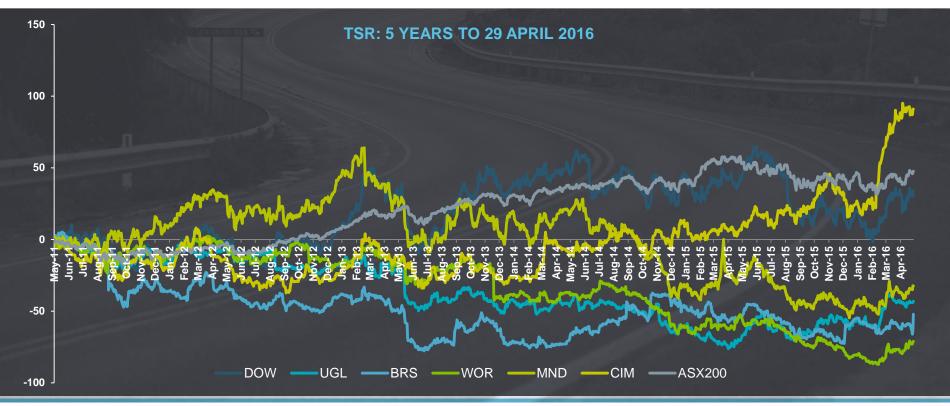
	December 2015
Net debt	\$188.4 million
Gearing: net debt to net debt plus equity	8.4%
Gearing (including off balance sheet debt)	13.8%
Interest cover	9.2
Net Debt / EBITDA	0.3
Adjusted Net Debt / adjusted EBITDAR	1.8

DEBT MATURITY PROFILE













- Confirm guidance for FY16
- Around \$180 million NPAT





1. DRIVE IMPROVEMENT IN EXISTING BUSINESSES

- leverage our brand
- reduce costs, increase efficiency and productivity
- improve revenue management

2. INVEST IN GROWTH

- strengthen market leading positions, capability and "IP"
- technology
- we have a strong balance sheet
- strategic M&A

3. CREATE NEW POSITIONS

- government outsourcing
- adjacent sectors
- geographic expansion

TRANSPORT SERVICES



			, 1949년 1월 17일 1일	[24] 24 (24) 22 (24) 24 (24) 24 (24) 24 (24) 24 (24) 24 (24) 24 (24) 24 (24) 24 (24) 24 (24) 24 (24) 24 (24) 24	
	Market Position	Drive improvement	Invest in growth	Create positions	
Surfacing	 Market leading positions in Australia and NZ 	 Standardising process in plants and field operations Streamlining systems 	 R&D and technology New products and services 	 Strategic geographic expansion Repurposing markets New age pavements 	
Network Management	 Market leader across Australia and NZ 	 Strengthen asset management and operational delivery Leverage our Australian and NZ capabilities 	 Asset and data management systems Capability and capacity 	 Strategic geographic expansion Target the LGA sector Intelligent transport systems 	
Bitumen and logistics	 Leader in bitumen logistics in Australia and NZ Top 3 emulsion manufacturer 	 Lower production costs Fleet utilisation and design 	 Cold product coupled with repurposed material technology 	 Expand production footprint 	
Transport Infrastructure	 Niche civil capability in Australia Growing civil capability in NZ Rebuilding rail infrastructure business 	 Apply common systems (e.g. PMO) Single source project controls Improve win rates 	 Capability of our team Bridges and structures 	 Broaden capability to capture targeted projects in both Australia and NZ 	

UTILITIES SERVICES



				. 회사님의 이외 가장 가 드는 (2014) (2014)
	Market Position	Drive improvement	Invest in growth	Create positions
Power and Gas	 Market leader in Australia Strong offering across Australia and NZ 	 Continuous improvement driven by Lean methodology 	 Asset and data management systems Expand services 	 Government outsourcing Distribution company outsourcing
Water	 Market leader in NZ Strong regional D&C and O&M positions in Australia 	 Consolidate systems Leverage engineering expertise across Australia and NZ Continuous improvement driven by Lean methodology 	 Technology and processes Harmonise SCADA systems Expand services 	 Regional water solutions for State Governments New LGA customers
Renewables	 Market leader in Australia 	 Enhance project controls Streamline supply chain for projects 	 Solar technology Waste to energy technology 	 End to end solutions Innovative project development solutions Strong partnerships with OEM providers

TECHNOLOGY AND COMMUNICATIONS SERVICES



			이 법에 걸린 것은 것은 것이 있는 것이 것을 것이 없어야 했다. ㅡㅡㅡ 봐?		
	Market Position	Drive improvement	Invest in growth	Create positions	
Construction	 Leading provider for NBN in Australia and UFB in NZ 	 Optimisation of field operations Continuous improvement driven by Lean methodology 	 UFB2 build Mobile build Capability and relationship resources 	 Broader offer across range of asset owners and service providers 	
Operations and maintenance	 Strong market position in NZ 	 Continuous improvement driven by Lean methodology 	 Technology and re- engineered processes 	 Strategic geographic expansion 	
Services	 One of two Foxtel services providers in Australia Growing position with Telstra and Optus in Australia 	 Develop enhanced end user interfaces and service delivery methods 	 Work flow management and data management systems 	 Expand offering to adjacent sectors utilising systems and established network of service providers 	





				한 것이다. 한 것이 봐야 한 것으로 두 없었는	
	Market Position	Drive improvement	Invest in growth	Create positions	
Manufacturing	 Market leader in passenger Market leader in freight through EMD 	 Bidding and winning 	 CRRC partnership PMO capabilities 	 Light rail vehicles in Australia Partner CRRC offshore Waratah platform "offshore" 	
Maintenance and overhaul	 Market leader in both passenger and freight Market leader in lifecycle asset performance 	 Labour efficiency Facility rationalisation Overhead reduction Bidding and winning 	NIFHCMT	 CRRC locomotives Performance-based solution offerings 	
Public Transport Operations	 Market leader in light rail Building position in buses 	 Labour efficiency Asset management Bidding and winning 	 Asset management tools and processes Light rail vehicles 	 Buses Heavy rail Multi-modal 	

ENGINEERING, CONSTRUCTION AND MAINTENANCE



	Market Position	Drive improvement	Invest in growth	Create positions	
Engineering	 Market leader: coal & minerals processing electrical instrumentation design Building position - software engineering for passenger and transport smart solutions 	 Optimising market offering in specialised engineering consultancies Implementing 'high value offshore' engineering services 	 Niche industrial and minerals engineering capability Niche O&G upstream engineering Technical systems integration & engineering 	 Next Generation technologies Defence technical systems integration Cyber security 	
Construction	 Market leader: resources and O&G construction specialty electrical services in complex Infrastructure Building position - infrastructure M&E 	 EPC project delivery systems Best in class labour EBA solutions Purchasing hubs and international supply chain 	 Infrastructure – M&E Defence technical facilities design and construct 	 Financed DBOM projects Offshore growth markets e.g. PNG, South America Food & Beverage, Agriculture sectors 	
Maintenance	 Market leader - resources and industrial maintenance Building position: LNG/CSG maintenance and sustaining capital facilities maintenance 	 Lower business operating costs Best in class labour EBAs Technology enabled work delivery systems 	 Asset engineering and optimisation solutions - industrial and O&G Long term contracts and outsourced O&M opportunities 	 Facilities ownership and operations in resources and industrial sectors Transport & Logistics Power Generation O&M Defence sector 	





				1993년 - 1997년 - 1997년 1997년 1997년 - 1997년 - 1997년 1997년 1997년 - 1997년 - 1997년
	Market Position	Drive improvement	Invest in growth	Create positions
Open Cut	 Market leader Respected technical skills Long term relationships 	 Leaner support structure Drive productivity and efficiency (culture) 	 Support long term large contracts (Adani) Emerging opportunities 	 Geographic expansion Develop relationships with new entrants
Underground	 Safety leader Building capability Balanced growth (Australia and offshore) 	 Embrace technology Drive productivity and efficiency (culture) OEM relationships 	 Establish offshore office Seek partner to grow offshore capability Autonomous drilling 	 Continue to develop relationships with existing customers
Blasting	 National profile Innovator Technical skills 	 Embrace technology Engaged and productive workforce 	 Offshore Diversify to underground Emerging opportunities 	 Vertical integration through delivery chain Strategic partnerships
Asset management and Otraco	 Safety leader in site services Market leader in asset management 	 Integrated tyre and asset management Reduce costs 	 Systems improvements to integrate with customer ERP systems 	 Build from existing customer base

DRIVE INVEST CREATE DOWNER INVESTOR DAY 2016

Downer Relationships creating success

APPENDIX: STRUCTURE AND SERVICE LINES



